

BEH K'EECH CAMINO DE LOS AMANTES

BEH

Camino

Path - way

K'EECH

|
Amantes
Lovers


CAMINO DE LOS AMANTES DE


Lovers Path

Dedicated to all lovers who are destined to meet on the way.



Tulum






Tulum

Ancient Mayan City where mysticism emerges between the waves and the green sea of the jungle, captivating the senses, leading us to explore paths that balance the body and the soul, with an eclectic philosophy within its constructions and focused honoring the past and life. starting from nature as a legacy inherited from our millennial generations for future ones.

Location

Just 10 minutes from the turquoise beaches of Tulum, and within the region with the highest growth in capital gains in the city, with project designs that preserve and enhance the nature of the region.






Development

BEH KEECH which in the sacred Mayan language means "LOVERS PATH" was born to give place to all those who are and will be destined to meet in this life, materializing as an exclusive development of only <u>ELEVEN</u> units.

Full of dedication, love and tribute to our ancestors, it is then that we know the BEH tower with 5 apartments and K'EECH with 6 apartments, two great architectural Loves where their destiny is always to be found through its suspension bridge and they will never be lost anymore as all its Paths will lead them to meet in one of its amenities.




As its central axis, Beh K'eech takes nature for the creation and distribution of the ELEVEN exclusive apartments distributed in the BEH and K'EECH Towers, preserving just over 40% of the land as a natural and permeable area for resupply of the aquifer and in this way reduce our constructive footprint to a greater extent, resulting in an organic architecture, making the construction integrate with nature, making it a living and conscious development.



Qualities

At Beh K'eech we know how important each and every one of the materials and finishes that you will find in your future apartment in the Jungle is. therefore, each one of them was selected thinking about to create a space that envelops you in the essence and architecture of the region.





Amenities



Pool Solarium Waterfall

Yoga deck & Showers Suspension bridge

Fire Pit 🛱 Sunset Jacuzzi 🖨 Jacuzzi Bar 📆

Grill & Sunset bar 學 麗 Parkin P Laundry 恒





Units

We think that a large space will always be key to connect our senses in synergy with what surrounds us, resulting in the balance between an environment designed and created to provide you with a natural connection without neglecting comfort. In Beh K'eech you will find 1 bedroom apartments with large terraces and 2 bedroom apartments with double Lock-Off with open spaces and large terraces.

1BEDROOM
starting from
- 73 M2 / 785 SQFT

2BEDROOMS & 2BEDROOMS LOCK-OFF up to -102M2/1097 SQFT

Units One bedroom



1 Bedroom Garden



1 Bedroom Center



1 Bedroom Corner





Units Two Bedrooms



2 Bedrooms Center



2 Bedrooms
Garden
2 Lock-Off




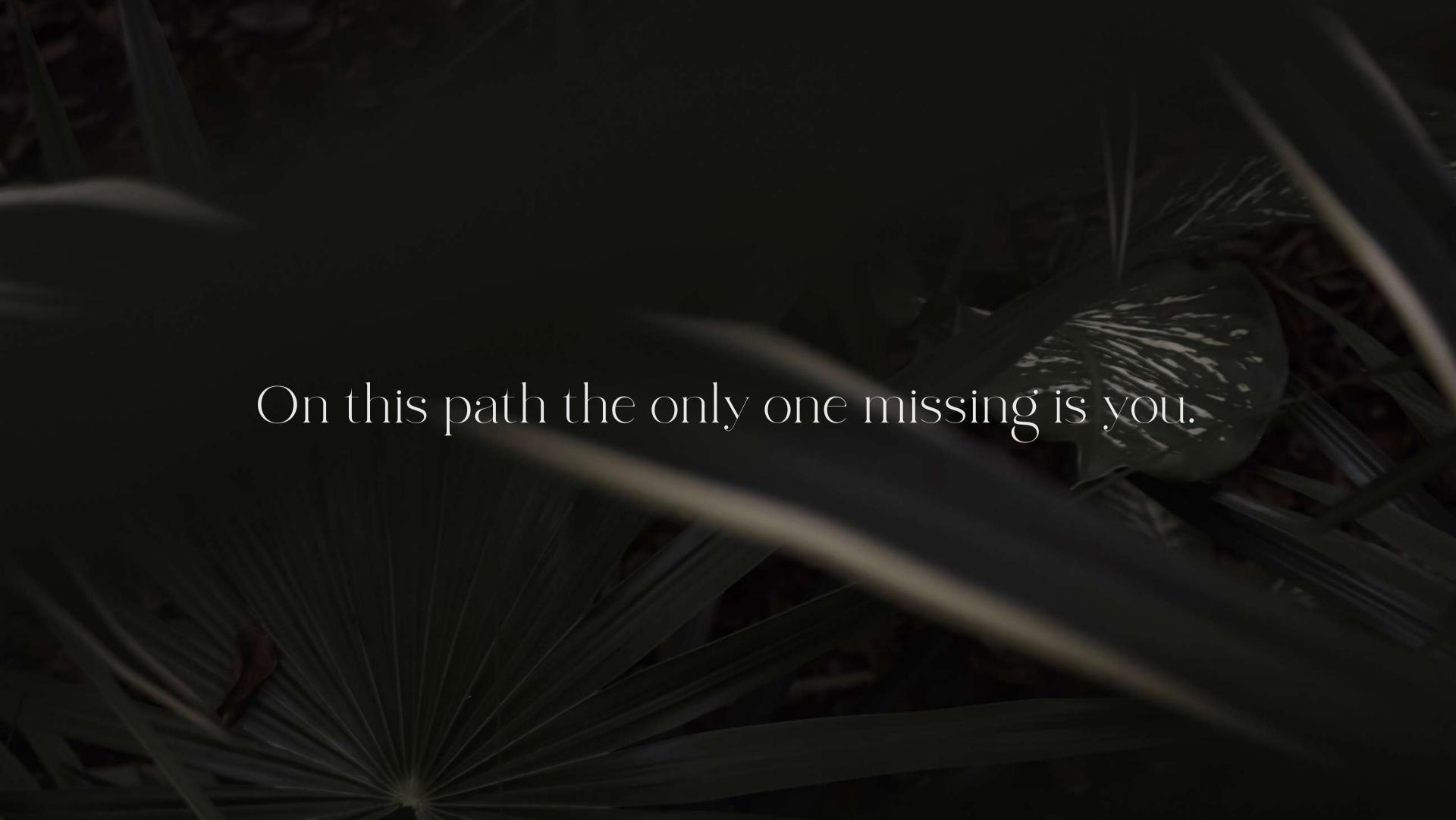
The space and the different textures of the materials blending as a single element to create unrepeatable sensations in each of its corners.



Work progress

January 2022







BEH K'EECH

GE CAMINO DE LOS AMANTES GE